Colored facial image restoration by similarity enhanced implicative fuzzy association memory

Kwang Baek Kim¹, Doo Heon Song²

¹Department of Computer Engineering, Silla University, Busan 46958, Korea ²Department of Computer Games, Yong-In SongDam College, Yong-in 17145, Korea

Article Info	ABSTRACT
Article history:	Image restoration refers to the recovery of an underlying image from an
Received Sep 12, 2018 Revised Nov 9, 2018 Accepted Nov 19, 2018	observation that has been corrupted by various types of noise. In a digital forensic software, such image restoration process should be noise-tolerant, robust, fast, and scalable. In this paper, we apply implicative fuzzy association memory structure in colored facial image restoration with enhanced similarity measure involved in output computarion. The efficacy if
Keywords:	the proposed fuzzy associative memory model is verified by the experiment in that it was 95% successful (with zero mean square error) out of 20 tested
Facial image	images.
Fuzzy associative memory	
Fuzzy similarity	
Image restoration	
Mean square error	Copyright © 2019 Institute of Advanced Engineering and Science.

All rights reserved.

Corresponding Author:

Kwang Baek Kim, Department of Computer Engineering, Silla University, Busan 46958, Korea. Email: gbkim@silla.ac.kr

1. INTRODUCTION

Image restoration process is an important step used in denoising that refers to the recovery of an underlying image from an observation that has been corrupted by noise. There are various sources let the digital images to be corrupted by poor contrast and noise. These sources include image transmission, acquisition, compression, quantization, illumination conditions, malfunctioning instruments, ill positions and more. The application area of such image denoising includes general object recognition, digital entertainment, medical image understanding and remote sensing imaging [1] and we are especially interested in the restoration of corrupted facial image for digital forensic applications [2]. Similarly, image denoising is an inverse problem of any image corruption process and can be viewed as a filtering system with visible fuzziness as the existence of fuzziness in the image signal and contaminated signal thus many fuzzy logic based approaches have shown their strengths in this domain [3].

In this paper, we are especially interested in the restoration of corrupted facial image from rough images like casual smartphone photographs and images from closed circuit television (CCTV) camera. In recent years, CCTV has been widely used for recording random scenes that are easy to identify suspected criminals and it is even well visible at night. Digital forensic concerns with an automated face recognition scenario that involves comparing degraded facial photographs of subjects against their high-resolution counterparts [4]. However, problem often encountered in forensic face recognition involves low-resolution face images that have been faxed, printed, or heavily compressed [5]. Therefore, it is necessary to restore the damaged color images from CCTV or smartphone that has been an important subsystem of any developed digital forensic software.

199

While previous attempts on the systematic image restoration from degraded image in digital forensic software are usually comparing degraded images with high-resolute saved models of ex-convicts [4-5], there is a growing usage of low resolute color images in reporting suspicious subject of such incidents. Thus, we need fast but robust automatic facial image denoising/reconstructing methodology [2]. A considerable number of practical applications including digital album, surveillances videos processing and personal authentication involve the restoration of blurred faces [6].

With that purpose, we take associative memory approaches as our engine for image restoration. Since it is aimed at storing and recalling associations among patterns (data) [7]. Among many models of associative memory, Fuzzy Associative memory (FAM) [8] is one of the successful implementation of such structures using a fuzzy Hebbian learning rule in terms of max-min or max-product compositions for the synthesis of its weight matrix W but it also has similar low capacity problem [9]. FAMs possess important advantages including noise tolerance, unlimited storage, and one pass convergence though. An important property, deciding FAM performance, is the ability to capture content of each pattern, and association of patterns [10].

Implicative Fuzzy Associative Memories (IFAM) is a single-layer feedforward fuzzy neural networks equipped with neurons that compute the maximum of a t-norm. IFAM exhibits excellent tolerance with respect to either positive or negative noise with optimal absolute storage capacity [11]. While FAMs might be used as a powerful tool for implementing fuzzy rule-based systems, the insight that FAMs are closely related to mathematical morphology has led to the development of new fuzzy morphological associative memory models and IFAM is a good example of them which is also mathematically sound [12-13]. Some IFAM models exhibited their usefulness in image restoration problems [14, 15].

In this paper, we propose a colored facial image restoration mechanism under IFAM structure with emphasizing the similarity measure of the patterns being considered. Previously, FAM structure was successfully applied to our application domain with grey model [16]. However, the general FAM structure tends to have too many 0's in relation with the connection strength matrix and the threshold due to its max-C operator usage. This FAM characteristics results in frequent incomplete image restoration in real world applications. Thus, we adopt IFAM model instead of FAM and let the model work directly from the colored image for fast scalability concerns.

2. IMAGE RESTORATION WITH PROPOSED IFAM STRUTURE

An associative memory paradigm may be formulated as an input-output system that is able to store different patterns pairs. FAM models are classified into two categories-auto-associative and hetero-associative. Hetero-associative FAM model has similar structure with Bidirectional Associative Memory [17] that has typical structure shown as Figure 1. In this scheme, the retrieved pattern is different from the input pattern not only in content but possibly also in type and format.

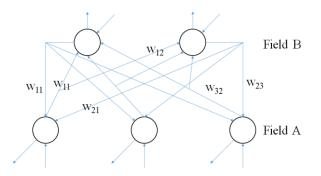


Figure 1. Hetero-associative fuzzy associative memory structure

In this paper, we adopt auto-associative FAM model that retrieves a previously stored pattern which most closely resembles the current pattern. Figure 2 shows a typical structure of FAM model.

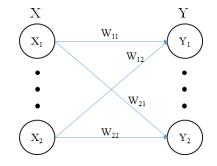


Figure 2. Auto-associative fuzzy associative memory structure

The generalized FAM (GFAM) [18], can be described in terms of the following relationship between an input pattern $x \in [0, 1]^n$ and the corresponding output pattern $y \in [0, 1]^m$ as shown in formula (1).

$$\mathbf{Y} = (\mathbf{W}^{\circ}_{T}X)^{\circ}\boldsymbol{\theta} \tag{1}$$

where Y denote the output and W denote the connection strength matrix with threshold θ . Θ is defined as Equation (2).

$$\theta = \Lambda_k^p = y^k, \ 0 \le \theta \le 1 \tag{2}$$

where y^k denotes the output of k^{th} learned pattern (maximum p patterns available).

In Equation (1), the symbol \circ_T denotes the max-C product where C is a t-norm that satisfies operator associativity, commutativity, and monotone non-decreasing [11]. And For $A \in [0, 1]^{mxp}$ and $B \in [0, 1]^{pxn}$ then the max-C product $C = A \circ B$ is defined as Equation (3)

$$c_{ij} = \bigvee_{k=1}^{p} C(a_{ik}, b_{kj}) \,\forall i = i, \dots, m, \,\forall j = 1, \dots, n$$
(3)

However, during the image restoration process with this GFAM structure, the result output obtained from the Equation (1) falls into 0's more than desired due to the max-C operator characteristics as shown in Equation (2). Thus, we adopt IFAM structure with colored pixel control as shown in Equation (4).

$$W = (Y_T^{\circ} x^{rgb}), \ Y = (W_T^{\circ} x^{rgb}) \forall \theta$$
(4)

where x^{rgb} denote the color information of the pixel. In deciding W, we take Min operation and the output Y is computed by Max operation.

Based on this IFAM structure, we add pattern similarity to compute the final output. If there is a noise in the input pattern, the restoration process is based on the similarity measure shown as Equation (5).

similarity =
$$\frac{\|S \wedge S'\|}{\|S'\|}$$
(5)

where S and S' denote the stored pattern and input pattern with noise in respectively.

Thus, the final output *Y* is computed by Equation (6).

$$\mathbf{Y} = S' \vee W \vee \theta \tag{6}$$

In order to evaluate the correctness of restored pixel, we take mean square error (MSE) measure as shown in Equation (7).

$$MSE = \frac{\sum_{i=1}^{n} (y_i - \hat{y}_i)^2}{n-2}$$
(7)

where y_1 denotes the original pixel and \hat{y}_i is the degraded pixel. The degree of freedom is *n*-2.

Colored facial image restoration by similarity enhanced implicative fuzzy association ... (Kwang Baek Kim)

3. EXPERIMENT

The proposed method was implemented in C# under Visual Studio 2017 environment with Intel (R) Dual Core(TM) i3-5005U CPU @ 2.0 GHz and 4 GB RAM PC. We tested 20 facial images and some successful and failed examples are shown in Figure 3 and Figure 4 respectively.



(a) Original Image (b) Damaged input (c) Restored result

Figure 3. Successful image restoration by the proposed IFAM (MSE = 0.0)



(a) Original Image (b) Damaged input (c) Restored result

Figure 4. Failed image restoration by the proposed IFAM (MSE = 0.06)

As shown in Figure 3, we make some damage on the original image (Figure 3(a)) and make the inout like Figure 3(b) that is an extreme example of ststematic deletion of non-neglisable part of the image. The proposed IFAM was successful to restore the lost part as shown in Figure 3(c) whose MSE value convergers to zero. That result is actually partly helped by the symmetricity of the facial image. However, face recognition from such kind of partly torn photograph occurs in the real world application.

In Figure 4, though, we have the only failed restoration case from our experiment. In that case, there exists non-neglisable size of mosaic area in the damaged input (Figure 4(b)). In such a case, the pixel in the mosaic area only had the averaged color information thus it was not sufficient for IFAM's Max-Min operation to restore the lost information. Thus, that lack of information results in the failed case as shown in Figure 4(c) where MSE is 0.06. Still, in our experiment, MSE converges to zero in the rest 19 systematically or tandomly damaged photographs. For the record, the average MSE using the grey mode IFAM [16] was 0.21 on the same set of examples thus the proposed method shows a big improvement.

Other than that one case, the efficacy of the proposed method can be demonstrated as shown in Figure 5 that directly compares the result with the previous grey GFAM structure used in [16]. One can clearly see that the proposed method successfully restores the previously failed noise.




Figure 5. Comparing Facial image restoration with previous grey mode IFAM [16]

The reason of failure by the previous attempt shown in Figure 5(a) is that as mentioned in Section 2, Equation (1) converges to zero more often when the object was too smaller compared with the background in the process of Max-Min operation. The proposed similarity enhanced IFAM overcomes that problem as shown in Figure 5(b).

4. CONCLUSION

In this paper, we extend the IFAM model wirh enhanced similarity measure to the colored facial image restoration cases. Various types of FAM models have been widely applied in many engineering applications in the last two decades and there are different models to adapt the application areas' characteristics for tasks such as estimation, prediction and inference. What we are interested in using this associative memiry model is to develop a subsystem in a digital forensic system with an automated face recognition scenario that involves comparing degraded facial photographs of subjects against their high-resolution counterparts from casual smartphone photographs and closed circuit television (CCTV) camera. Also, we need a fast, robust, and scalable method to do it. IFAM models are strongly noise tolerant but have zero-convergence problem in Min-Max operation. Out similarity enhanced IFAM structure was designed to avoid that zero-convergence problem and the proposed method was highly successful (19 out of 20 tested cases or 95% success rate) in experiment.

REFERENCES

- [1] R. Yan, et al., "Nonlocal hierarchical dictionary learning using wavelets for image denoising," *IEEE Transactions* on Image Processing, vol. 22, no. 12, pp. 4689-4698, 2013.
- [2] K. B. Kim and D. H. Song, "Facial Image Denoising from Degraded Rough Casual Photographs using Hopfield Neural Network," *International Information Institute (Tokyo). Information*, vol. 20, no. 4^a, pp. 2513-2518, 2017.
- [3] I. Irum, et al., "A Review of Image Denoising Methods," Journal of Engineering Science & Technology Review, vol. 8, no. 5, pp. 41-48, 2015.
- [4] T. Bourlai, *et al.*, "Restoring degraded face images: A case study in matching faxed, printed, and scanned photos. *IEEE Transactions on Information Forensics and Security*, vol. 6, no. 2, pp. 371-384, 2011.
- [5] A. K. Jain, *et al.*, "Face matching and retrieval in forensics applications. *IEEE multimedia*, vol. 19, no. 1, pp. 2-10, 2012.
- [6] F. Xin, et al., "Face image restoration based on statistical prior and image blur measure," In Multimedia and Expo, 2003. ICME'03. Proceedings. 2003 International Conference on. IEEE, vol. 3, no. III-297, 2003 Jul.
- [7] B. Kosko, "Adaptive bidirectional associative memories," Appl. Opt., vol. 26, no. 23, pp. 4947-4960, 1987.
- [8] B. Kosko, Neural networks and fuzzy systems: a dynamical systems approach to machine intelligence, Prentice Hall. 1992.
- [9] P. Sussner and M. E. Valle, Fuzzy associative memories and their relationship to mathematical morphology, In Skowron A, Pedrycz W, Kreinovich V. Editors Handbook of Granular Computing, New York. John Wiley & Sons., pp. 1-41, 2008.
- [10] T. H. Nong and T. K. Dang, "Improving learning rule for fuzzy associative memory with combination of content and association," *Neurocomputing*, vol. 149, pp. 59-64, 2015.
- [11] P. Sussner and M. E. Valle, "Implicative fuzzy associative memories," *IEEE Transactions on Fuzzy Systems*, vol. 14, no. 6, pp. 793-807, 2006.
- [12] M. E. Valle and P. Sussner, "A general framework for fuzzy morphological associative memories." *Fuzzy sets and systems*, vol. 159, no. 7, pp. 747-768, 2008.
- [13] M. Vajgl and I. Perfiljeva, "Autoassociative Fuzzy Implicative Memory on the Platform of Fuzzy Preorder," In IFSA-EUSFLAT, vol. 30, pp. 1598-1603, 2015.
- [14] M. E. Valle and A. C. de Souza, "On the recall capability of recurrent exponential fuzzy associative memories based on similarity measures," *Mathware and Soft Computing Magazine*, vol. 22, pp. 33-39, 2015.
- [15] G. Tanaka and K. Aihara, "Complex-valued multistate associative memory with nonlinear multilevel functions for gray-level image reconstruction," *IEEE Transactions on Neural Networks*, vol. 20, no. 9, pp. 1463-1473, 2009.
- [16] J. H. Lee and D. H. Song, "A Fast Scalable Image Restoration based on Fuzzy Associative Memory Structure," *International Information Institute (Tokyo). Information*, vol. 20, no. 1B, pp. 543-548, 2017.
- [17] D. H. Song, et al., "Activity centered design of smart phone user interface: Learning app execution patterns with neural network model," *International Journal of Smart Home*, vol. 8, no. 2, pp. 101-106, 2014.
- [18] D. Chung and T. Lee, "On fuzzy associative memory with multiple-rule storage capacity," *IEEE Transactions on Fuzzy Systems*, vol. 4, pp. 375-384, 1996.

Colored facial image restoration by similarity enhanced implicative fuzzy association... (Kwang Baek Kim)

BIOGRAPHIES OF AUTHORS

Kwang Baek Kim received his M.S. and Ph.D. degrees from the Department of Computer Science, Pusan National University, Busan, Korea, in 1993 and 1999, respectively. From 1997 to the present, he is a professor at the Department of Computer Engineering, Silla University, Korea. He is currently an associate editor for Journal of Intelligence and Information Systems and The Journal of Information and Communication Convergence Engineering. His research interests include fuzzy clustering and fuzzy control system, data mining, image processing, and bioinformatics.
Doo Heon Song received his B.S. degree in Statistics & Computer Science from Seoul National University, Korea and M.S. degree in Computer Science from the Korea Advanced Institute of Science and Technology in 1983. He received his Ph.D. Certificate in Computer Science from the University of California at Irvine in 1994. He has been a professor at the Department of Computer Games, SongDam College, Korea, since 1997. He has served as an associate editor for Journal of Multimedia Signal Processing and Information Hiding and The Journal of Information and Communication Convergence Engineering. His research topics include artificial intelligence, video game design & culture.